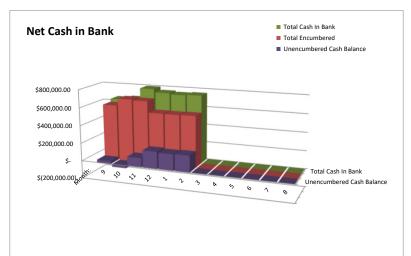
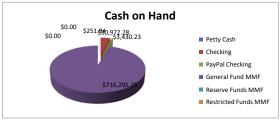
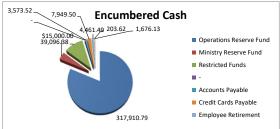
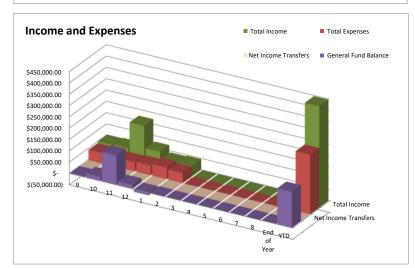
Clearcreek Chapel

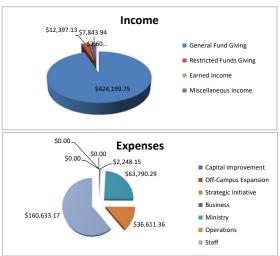
Congregational Financial Overview February 29, 2024

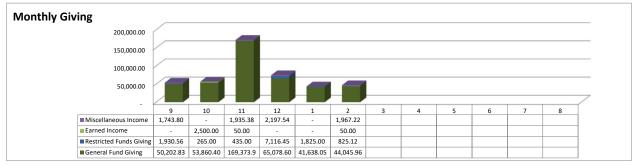












Clearcreek Chapel Congregational Financial Overview February 29, 2024

251.84 30,972.28 3,430.23 716,295.25 - - 317,910.79 15,000.00 39,096.38 176,296.40	\$	750,706.05
3,430.23 716,295.25 - - 317,910.79 15,000.00 39,096.38	\$	750,706.05
716,295.25 - - 317,910.79 15,000.00 39,096.38	\$	750,706.05
317,910.79 15,000.00 39,096.38	\$	750,706.05
15,000.00 39,096.38		
15,000.00 39,096.38		
39,096.38		
,		
176,296.40		
-		
-		
-		
3,573.52		
7,949.50		
4,461.49		
203.62		
1,676.13		
Payroll Tax Liabilities 1,676.13 Total Encumbered		566,167.83
-1		184,538.22
	7,949.50 4,461.49 203.62	7,949.50 4,461.49 203.62 1,676.13

	Givings & Exp	enses	
		Month	Year to Date
Income			
	General Fund Giving	44,045.96	424,199.75
	Restricted Funds Giving	825.12	12,397.13
	Earned Income	50.00	2,600.00
	Miscellaneous Income	1,967.22	7,843.94
Total Income		\$ 46,888.30 \$	447,040.82
Cost of Goods Sold		-	-
Expenses			
	Capital Improvement	-	_
	Off-Campus Expansion	-	_
	Strategic Initiative	=	_
	Business	1.272.50	2.248.15
	Ministry	11,124.43	63,790.29
	Operations	9,382.51	36,611.36
	Staff	22,420.16	160,633.17
Total Expenses		44,199.60	263,282.97
Net Total (Ordin	nary Income)	2,688.70	183,757.85
Income/Expen	se Offsets		
General Fund Offsets		-	-
	Fund Tranfers	825.12	12,132.13
	Reimbursed Expenses	-	· -
Total General Fund Offsets		825.12	12,132.13
-		-	-
Net Income Transfers		-	_
	xpenses Offsets	\$ 825.12 \$	12,132.13
Net Income Balance		1.863.58	171,625.72

Restricted Funds						
	Balance					
-	-					
-	-					
Benevolence	5,088.99					
Special Offerings	-					
Off-Campus Expansion	-					
	32,621.31					
•	-					
Total Facility Funds	-					
Current Balance	\$ 37,710.30					